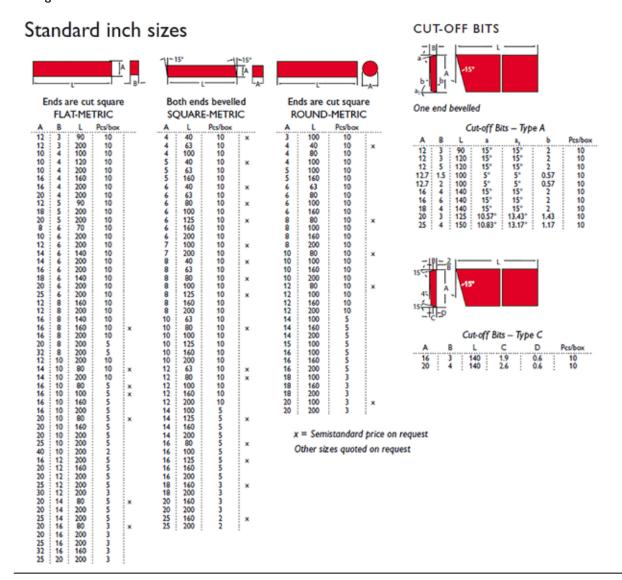
ASSAB 17

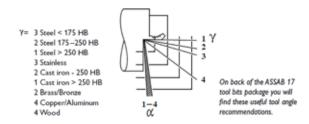
GENERAL

ASSAB 17 tool bits are high alloyed cobalt high-steel steel with excellent cutting properties, wear resistance, toughness and heat resistance.



TOOL ANGLES

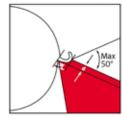
The recommendations below are only intended as a rough guide, and should be adapted to the lathe used, the metal being turned and other decisive factors. High feeds, for example, demand a strong cutting edge, often necessitating a smaller clearance angle α and cutting rake angle γ .



CHIPBREAKER

When ASSAB 17 tool bits are used for turning longchipping metals, you should grind a chipbreaker to ensure smooth chip flow. The best shape of the chipbreaker depends on the feed and the cutting speed. The depth (d) and the width (w) of the chipbreaker should be increased for increasing cutting depth and/or feed. Tough metals can also necessitate deeper chipbreakers. However, excessive chipbreaker depth


can cause chips to jam.



"ASSAB" and the logo are trademark registered. The information contained herein is based on our present state of knowledge and is intended to provide general notes on our products and their uses. Therefore, it should not be construed as a warranty of specific properties of the products described or a warranty for fitness for a particular purpose. Each user of ASSAB products is responsible for making its own determination as to the suitability of ASSAB products and services.

20200430 Edition

Standard inch sizes

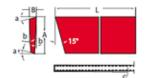


CUT-OFF BITS



One end bevelled

Cut-off Bits - Type S									
Part	A		В		- 1	L	Pcs/		
No.	inch	mm	inch	mm	inch	mm	box		
Sŏ	1/2	12.70	.098	2.5	4 1/6	110	10		
S1	5/e	15.87	1/e	3.17	5	125	10		
S2 S3	3/4	19.05	1/0	3.17	6	150	10		
S3	7/a	22.22	5/32	3.97	7	175	10		
S4	1	25.40	N/14	4.76	8	200	10		
\$5	1 1/4	31.75	1/4	6.35	9	225	5		

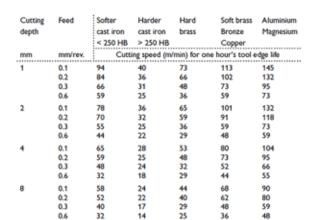


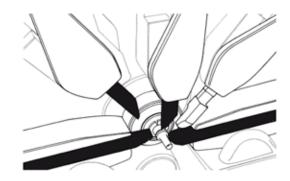
Cut-off Bits - Type L

Α	В	L	a	a,	ь	c	box	
12	3	90	15°	15*	2	0.5	10	
16	3	110	10°	10°	1.17	0.5	10	
20	3.5	125	10.57°	13.43°	1.43	0.5	10	
25	4.5	150	10.83°	13.17°	1.17	0.44	10	

CUTTING SPEEDS

The recommendations in the table below serve as guiding values, and should be adapted according to experience gained of the turning conditions in question. The feed is normally decided by the stability of the lathe and by the required surface finish. In end-turning and cut-off operations the feed should be reduced as the centre is approached and the surface speed decreases.





Cutting depth	Feed		r steel Brinell	ı		ium ste -250 B	rinell	>250	der stee Brinel	
		Tool edge life (hours)								
		1	4	8	1	4	8	1	4	8
mm	mm/rev.	Cutting speed (m/min)								
1	0.1	132	119	103	88	74	68	62	53	50
	0.2	120	107	98	77	66	62	55	48	44
	0.3	88	77	73	55	48	44	41	36	32
	0.6	73	66	62	41	36	32	32	29	25
2	0.1	109	96	90	74	65	61	49	44	40
	0.2	98	88	80	66	59	55	44	40	36
	0.3	73	66	62	41	36	32	32	29	25
	0.6	55	48	44	32	29	25	25	24	22
4	0.1	92	80	77	61	54	50	40	37	31
	0.2	84	73	70	55	48	44	36	34	29
	0.3	62	55	52	36	32	29	29	28	25
	0.6	41	36	32	29	28	25	22	20	18
8	0.1	80	74	67	54	46	46	36	31	28
	0.2	73	66	62	48	41	41	32	29	25
	0.3	55	48	44	32	29	25	22	20	18
	0.6	41	36	32	25	24	22	18	17	14



Choosing the right steel is of vital importance. ASSAB engineers and metallurgists are always ready to assist you in your choice of the optimum steel grade and the best treatment for each application. ASSAB not only supplies steel products with superior quality, we offer state-of-the-art machining, heat treatment and surface treatment services to enhance steel properties to meet your requirement in the shortest lead time. Using a holistic approach as a one-stop solution provider, we are more than just another tool steel supplier.

ASSAB and Uddeholm are present on every continent. This ensures you that high quality tool steel and local support are available wherever you are. Together we secure our position as the world's leading supplier of tooling materials.

For more information, please visit www.assab.com





